(1/2)

EMC Filters for AC Power Line

Conformity to RoHS Directive

For Triple-phase, Large-size Box Cased(Square Wire Winding Type) ZRCT-MF Series

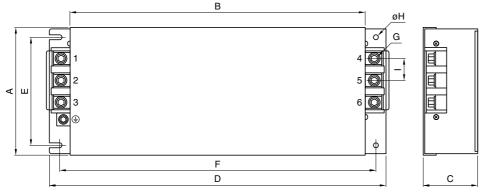
FEATURES

- The ZRCT-MF series employ a highly efficient thermal design, which ensures high current handling capacity in a compact package with superior EMC suppression characteristics.
- They are highly effective at preventing both the radiation and penetration of EMC noise. The parts are, therefore, highly immune to externally generated noise and do not, themselves, serve as sources of radiated noise.
- For the CISPR frequency band, this product provides superior attenuation for both differential mode and common mode noise components.
- The withstand voltage between line and ground is AC.2500V.
- Single-direction block terminal design simplifies wiring requirements, thereby improving workflow.
- It is a product conforming to RoHS directive.

APPLICATIONS

Computers, general purpose inverters, UPE(uninterruptible power equipment), computer control devices, NC control devices, etc. Highly recommended for large equipment destined for CE countries, where compliance with EMC radiation standards is required as part of CE marking certification.

SHAPES AND DIMENSIONS





Dimensions in mm

Part No.	А	В	С	D	Е	F	G	øН	
ZRCT5050-MF	164	344	68	396	135	369	M6	6.5	25.5
ZRCT5080-MF	169	391	72	445	141	418	M8	6.5	29
ZRCT5100-MF	170	425	79	477	135	450	M8	6.5	29
ZRCT5150-MF	190	465	87	517	160	490	M8	6.5	29
ZRCT5200-MF	197.5	499	107	605	152	590	M10	6.5	49
ZRCT5250-MF	197.5	499	107	605	152	590	M10	6.5	49
ZRCT5300-MF	197.5	499	107	605	152	590	M10	6.5	49

• Case:metal, terminal cover:polycarbonate, terminal block:bolt with hexagonal hole, case and cover surface:long hole 4×20mm punching

• Conformity to RoHS Directive: This means that, in conformity with EU Directive 2002/95/EC, lead, cadmium, mercury, hexavalent chromium, and specific bromine-based flame retardants, PBB and PBDE, have not been used, except for exempted applications.

SAFETY STANDARDS

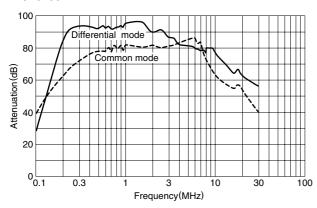
	Standard and standard No.						
D	U.S.A.	Canada	Europe				
Part No.	ြော် UL(NRTL)	SE CSA	NEMKO				
	UL1283	CSA C22.2 No.8	EN60939				
Rated voltage	[250V]	[250V]	[500V]				
ZRCT5050-MF	1062358	LR76849C	P07208138				
ZRCT5080-MF	1062358	LR76849C	P07208138				
ZRCT5100-MF	1062358	LR76849C	P07208138				
ZRCT5150-MF	1062358	LR76849C	P07208138				
ZRCT5200-MF	1062358	LR76849C	P07208138				
ZRCT5250-MF	1062358	LR76849C	P07208138				
ZRCT5300-MF	1062358	LR76849C	P07208138				

[•] All specifications are subject to change without notice.

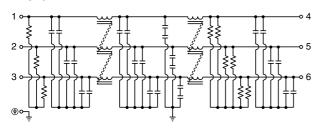
ELECTRICAL CHARACTERISTICS

Part No.	ZRCT5050-MF	ZRCT5080-MF	ZRCT5100-MF	ZRCT5150-MF	ZRCT5200-MF	ZRCT5250-MF	ZRCT5300-MF
Rated voltage Eac(V)	500	500	500	500	500	500	500
Rated current(A)	50	80	100	150	200	250	300
Test voltage Eac(V)[Between terminal and case]	2500	2500	2500	2500	2500	2500	2500
Insulation resistance(MΩ) [DC. 500V, 1min/between terminal and case]	100min.						
Leakage current(mA)[440V • 50Hz]	3.5max.						
DC resistance(mΩ) or Voltage down(V)	1.5V max.	1.5V max.	1V max.	1V max.	1V max.	1V max.	1V max.
Operating temperature range(°C) [Including self-temperature rise]	-25 to +85						
With derating over(°C)	45	45	45	45	45	45	45
Temperature rise(°C)	40max.						
Attenuation Differential mode at 40dB	0.15 to 10	0.15 to 10	0.15 to 10	0.2 to 10	0.4 to 10	0.4 to 10	0.4 to 10
frequency range (MHz)[+5 to +35°C]	0.2 to 10 [40dB]	0.2 to 10 [40dB]	0.2 to 10 [40dB]	0.2 to 10 [40dB]	0.6 to 10 [30dB]	0.6 to 10 [30dB]	0.6 to 10 [30dB]
Weight(kg)	4.2	7.2	8.4	12.3	17.5	17	16

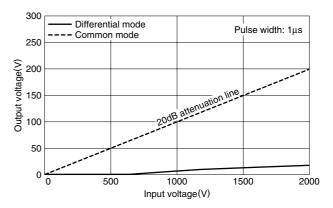
TYPICAL ELECTRICAL CHARATERISTICS ATTENUATION vs. FREQUENCY CHARACRTERISTICS ZRCT5150-MF



CIRCUIT DIAGRAM ZRCT5XXX-MF



PULSE ATTENUATION CHARACRTERISTICS ZRCT5150-MF



• All specifications are subject to change without notice.